# Make Baytril® 100 (enrofloxacin) Injectable your first-pull treatment for BRD (pneumonia, shipping fever)



## You can't waste time with a calf that has BRD.

- **First.** Baytril 100 is the *first* single-dose fluoroquinolone FDA-approved for the treatment of bovine respiratory disease (BRD) *and* the control of BRD in beef and non-lactating dairy cattle at high risk of developing BRD.
- Four major BRD pathogens. Baytril 100 has bactericidal activity against the major bovine pathogens Mannheimia haemolytica, Pasteurella multocida, Histophilus somni and Mycoplasma bovis.
- Bactericidal. Baytril 100 has a mode of action that actually kills the bacteria causing infection by destroying bacterial DNA and preventing bacterial replication.
- Concentration-dependent. Baytril 100 is concentration-dependent, delivering effective therapeutic drug concentrations with a single dose.
- Effective. In cattle, Baytril 100 reaches therapeutic drug concentrations at the site of infection in the lung in 1-2 hours.<sup>1</sup>

- **Kills the bacteria.** *In vitro*,\* Baytril 100 kills 97% of BRD-causing bacteria in 1-2 hours.\* And the sooner bacteria are killed, the faster a calf will feel better and get back to work eating.
- Temperature reduction. In field trials, improvements in temperature and attitude scores were noted within 24 hours of treatment.<sup>3</sup>
- Easy syringability. Baytril 100 is syringable in cold weather,<sup>4</sup> making it an easily stored injectable solution (do not refrigerate; and protect from freezing and exposure to direct sunlight).
- Beef & Dairy. Baytril 100 is approved for use in non-lactating dairy cattle, including dairy replacement heifers < 20 months of age.</p>
- Subcutaneous. Single-dose Baytril 100 is administered by a subcutaneous injection in compliance with BQA guidelines.
- Available in three convenient sizes. Baytril 100 lets you select the bottle size that best fits your needs. Look for it in the 100 mL, 250 mL and 500 mL amber glass bottles.

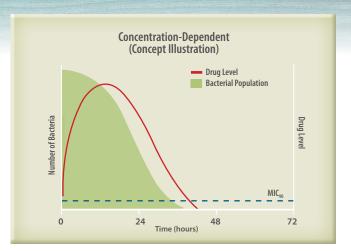


\*The clinical significance of in vitro data has not been determined.

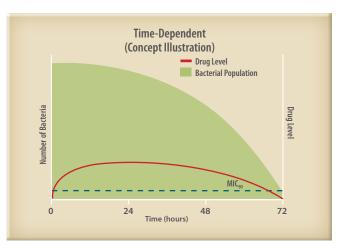
For use by or on the order of a licensed veterinarian. Extra-label use in food-producing animals is prohibited. Cattle intended for human consumption must not be slaughtered within 28 days from the last treatment. This product is not approved for female dairy cattle 20 months of age or older, including dry dairy cows. Use in these cattle may cause drug residues in milk and/ or in calves born to these cows. The effects of enrofloxacin on cattle or swine reproductive performance, pregnancy and lactation have not been determined.







The effectiveness of concentrationdependent drugs is dependent upon high drug levels which rapidly kill bacteria.



Time-dependent drugs inhibit bacteria growth over time and require drug concentrations to remain above MIC at the site of infection for as much of the dosing interval as possible.

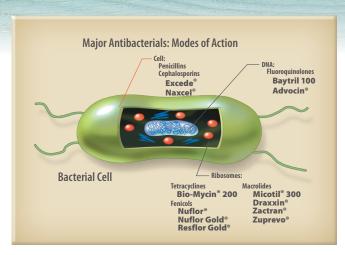


<sup>2.</sup> Blondeau JM, Borsos S, Blondeau LD, Blondeau BJ, Hesje C. (2005). The killing of clinical isolates of Mannheimia haemolytica (MH) by enrofloxacin (ENR) using minimum inhibitory and mutant prevention drug concentrations and over a range of bacterial inocula. In: ASM Conference on Pasteurellaceae; 23-26 October 2005; Kohala Coast, Big Island, Hawaii: American Society of Microbiology; Abstract B12.

<sup>3.</sup> Freedom of Information Summary for Baytril® 100 (enrofloxacin) Injectable, NADA:141-068.

<sup>4.</sup> Syringeability and viscosity testing of Baytril 100 Injectable Solution — Report 03-02 (BL3168)

### **Not all antibiotics** work the same.



Baytril 100 is bactericidal. Its mode of action destroys the DNA of BRD-causing bacteria.

Product Mode of Action Chart Bactericidal Bacteriostatic					
Concentration- Dependent	Baytril 100 (enrofloxacin) Advocin® (danofloxacin mesylate)				
Time-Dependent	Nuflor® and Nuflor Gold® (florfenicol)** Resflor Gold® (florfenicol and flunixin meglumine) Excede® (ceftiofur crystalline-free acid) Excenel® RTU (ceftiofur hydrochloride) Naxcel® (ceftiofur sodium) Penicillin	Draxxin® (tulathromycin) Micotil® (tilmicosin) Zactran® (gamithromycin) Zuprevo® (tildipirosin) Nuflor (florfenicol)** Bio-Mycin® 200 (oxytetracycline) Liquamycin® LA-200® (oxytetracycline)			

**Bactericidal antibiotics kill infectious** bacteria. Bacteriostatic antibiotics inhibit/ slow the growth of infectious bacteria.







100 mg/mL Antimicrobial Injectable Solution
For Subcutaneous Use In Beef Cattle And Non-Lactating Dairy Cattle For Intramuscular Or Subcutaneous Use In Swine Not For Use In Female Dairy Cattle 20 Months Of Age Or Older Or In Calves To Be Processed For Veal

Federal (U.S.A.) law restricts this drug to use by or on the order of a licensed veterinarian.

Federal (U.S.A.) law prohibits the extra-label use of this drug in food-producing animals. To assure responsible antimicrobial drug use, enrofloxacin should only be used as a second-line drug for colibacillosis in swine following consideration of other therapeutic options

PRODUCT DESCRIPTION:
Baytri® 100 is a sterile, ready-to-use injectable antimicrobial solution that contains enrofloxacin, a broad-spectrum fluoroquinolone antimicrobial agent.
Each ml. of Baytri® 100 contains 100 mg of enrofloxacin. Excipients are L-arginine base 200 mg, n-butyl alcohol 30 mg, benzyl

alcohol (as a preservative) 20 mg and water for injection q.s.

CHEMICAL NOMENCLATURE AND STRUCTURE: 1-cyclopropyl-7-(4-ethyl-1-piperazinyl)-6-fluoro-1,4-dihydro-4-oxo-3-quinolinecarboxylic acid.

INDICATIONS:

Cattle - Single-Dose Therapy: Baytril® 100 is indicated for the treatment of bovine respiratory disease (BRD) associated with Mannheimia haemolytica, Pasteurella multocida, Histophilus somni and Mycoplasma bovis in beef and non-lactating dairy cattle; adiry cattle; adiry cattle, adiry cattle at high risk of developing BRD associated with M. haemolytica, P. multocida, H. somni and M. bovis.

associated with *in, iterathorytica*, Primocrotian, in, Sommani M. Dovis.

Cattle - Multiple-Day Therapy: Baytril\* 100 is indicated for the treatment of bovine respiratory disease (BRD) associated with Mannheimia haemolytica, Pasteurella multocida and Histophilus somni in beef and non-lactating dairy cattle.

Swine: Baytril\* 100 is indicated for the treatment and control of swine respiratory disease (SRD) associated with Actinobacillus pleuropneiumoniae. Pasteurella multocida, Haemophilus parasuis, Streptococcus suis, Bordetella bronchiseptica and Mycoplasma hyopneumoniae. Baytril\* 10 is indicated for the control of colibacillosis in groups or pens of weaned pigs where colibacillosis associated with Escherichia coli has been diagnosed.

DOSAGE AND ADMINISTRATION:

Baytrill 100 provides flexible dosages and durations of therapy.

Baytrill 100 provides flexible dosages and durations of therapy.

Baytrill 100 may be administered as a single dose for one day for treatment and control of BRD (cattle), for treatment and control of SRD or for control of collobacillosis (swine), or for multiple days for BRD treatment (cattle). Selection of the appropriate dose and duration of therapy for BRD treatment in cattle should be based on an assessment of the severity of the disease, pathogen susceptibility and clinical response.

Single-Dose Therapy (BRD Treatment): Administer, by subcutaneous injection, a single dose of 7.5-12.5 mg/kg of body

Multiple-Day Therapy (BRD Treatment): Administer daily, a subcutaneous dose of 2.5-5 mg/kg of body weight (1.1-2.3 mL/100 lb). Treatment should be repeated at 24-hour intervals for three days. Additional treatments may be given on Days 4 and 5 to animals that have shown clinical improvement but not total recovery.

Single-Dose Therapy (BRD Control): Administer, by subcutaneous injection, a single dose of 7.5 mg/kg of body weight

Examples of conditions that may contribute to calves being at high risk of developing BRD include, but are not limited to.

- e following:

   Transportation with animals from two or more farm origins.

   An extended transport time with few to no rest stops.

   An environmental temperature change of ≥30°F during transportation.

   A ≥30°F range in temperature fluctuation within a 24-hour period.

   Exposure to wet or cold weather conditions.

   Excessive shrink (more than would be expected with a normal load of cattle).

- Stressful arrival processing procedures (e.g., castration or dehorning).
   Exposure within the prior 72 hours to animals showing clinical signs of BRD. red dose volume should not exceed 20 mL per injection site

Table 1 - Baytril® 100 Dose and Treatment Schedule for Cattle

	Treatment		Control	
Weight (lb)	Single-Dose Therapy 7.5 - 12.5 mg/kg Dose Volume (mL)	Multiple-Day Therapy 2.5 - 5.0 mg/kg Dose Volume (mL)	Single-Dose Therapy 7.5 mg/kg Dose Volume (mL)	
100	3.5 - 5.5	1.5 - 2.0	3.5	
200	7.0 - 11.0	2.5 - 4.5	7.0	
300	10.5 - 17.0	3.5 - 6.5	10.5	
400	14.0 - 22.5	4.5 - 9.0	14.0	
500	17.0 - 28.5	5.5 - 11.5	17.0	
600	20.5 - 34.0	7.0 - 13.5	20.5	
700	24.0 - 39.5	8.0 - 16.0	24.0	
800	27.5 - 45.5	9.0 - 18.0	27.5	
900	31.0 - 51.0	10.0 - 20.5	31.0	
1000	34.0 - 57.0	11.0 - 23.0	34.0	
1100	37.5 - 62.5	12.5 - 25.0	37.5	

\*Dose volumes have been rounded to the nearest 0.5 mL within the dose range

Swine:

Administer, either by intramuscular or subcutaneous (behind the ear) injection, a single dose of 7.5 mg/kg of body weight (3.4 mL/100 lb). Administered dose volume should not exceed 5 mL per injection site.

For the control of colibacillosis, administration should be initiated within the first 60 days post-weaning when clinical signs are present in at least 2% of the animals in the group. If no improvement is noted within 48 hours, the diagnosis should be reevaluated.

Table 2 - Baytril® 100 Dose Schedule for Swine

Weight (lb)	Dose Volume (mL)	
15	0.5	
30	1.0	
50	1.7	
100	3.4	
150	5.1	
200	6.8	
250	8.5	

Dilution of Baytril® 100: Baytril® 100 may be diluted with sterile water prior to injection. The diluted product should be used within 24 hours. Store diluted solution in amber glass bottles between 4-40°C (36-104°F).

### Table 3 - Dilution Schedule

Swine Weight	mL of Baytril® 100	mL of sterile water	Number of doses			
10 lb	34 mL	66 mL	100			
15 lb	51 mL	49 mL	100			
20 lb	68 mL	32 mL	100			
25 lb	85 mL	15 mL	100			

\*For 1 ml. dose volume from diluted solution

Use within 30 days of first puncture and puncture a maximum of 30 times with a needle or 4 times with a dosage delivery device. Any product remaining beyond these parameters should be discarded.

### RESIDUE WARNINGS:

Cattle: Animals intended for human consumption must not be slaughtered within 28 days from the last treatment. This product is not approved for female dairy cattle 20 months of age or older, including dry dairy cows. Use in these cattle may cause drug residues in milk and/or in calves born to these cows. A withdrawal period has not been established for this product in pre-ruminating calves. Do not use in calves to be processed for yeal. Swine: Animals intended for human consumption must not be slaughtered within 5 days of receiving a single-injection dose.



Not for use in humans. Keep out of reach of children. Avoid contact with eyes. In case of contact, immediately flush eyes with copious amounts of water for 15 minutes. In case of dermal contact, wash skin with soap and water. Consult a physician if irritation persists following ocular or dermal exposures. Individuals with a history of hypersensitivity to quinolones, bloud avoid this product. In humans, there is a risk of user photosensitization within a few hours after excessive exposure to quinolones. If excessive accidental exposure occurs, avoid direct sunlight. For customer service or to obtain product information, including a Safety Data Sheet, call 1-800-633-3796. For medical emergencies or to report adverse reactions, call 1-800-422-9874.

### PRECAUTIONS:

The effects of enrofloxacin on cattle or swine reproductive performance, pregnancy and lactation have not been adequately determined. The long-term effects on articular joint cartilage have not been determined in pigs above market weight. Subcutaneous injection in cattle and swine, or intramuscular injection in swine, can cause a transient local tissue reaction that may result in trim loss of edible tissue at slaughter.

Baytril® 100 contains different excipients than other Baytril® products. The safety and efficacy of this formulation in species other than cattle and swine have not been determined.

duinolone-class drugs should be used with caution in animals with known or suspected Central Nervous System (CNS) disorders. In such animals, quinolones have, in rare instances, been associated with CNS stimulation which may lead to convulsive seizures. Quinolone-class drugs have been shown to produce erosions of cartilage of weight-bearing joints and other signs of arthropathy in immature animals of various species. See Animal Safety section for additional information.

No adverse reactions were observed during clinical trials.

For additional information about adverse drug experience reporting for animal drugs, contact FDA at 1-888-FDA-VETS or online at http://www.fda.gov/AnimalVeterinary/SafetyHealth.

### MICROBIOLOGY:

Errofloxacin is bactericidal and exerts its antibacterial effect by inhibiting bacterial DNA gyrase (a type II topoisomerase) thereby preventing DNA supercoiling and replication which leads to cell death. Enrofloxacin is active against Gram-negative and Gram-positive bacteria.

### **FFFFCTIVENESS**

Cattle: A total of 845 calves with naturally-occurring BRD were treated with Baytril® 100 in eight field trials located in five cattle-feeding states. Response to treatment was compared to non-treated controls. Single-dose and multiple-day therapy regimens were evaluated. BRD and mortality were significantly reduced in enrofloxacin-treated calves. No adverse reactions were reported in treated calves.

The effectiveness of Baytril® 100 for the control of respiratory disease in cattle at high risk of developing BRD was evaluated in The effectiveness of baythin Flou for the control of respiratory disease in cattle at high risk of developing BRD were enrolled as six-location study in the U.S. and Canada. A total of 1,150 crossbred beef calves at high risk of developing BRD were enrolled in the study. Baythin 100 (7.5 mg/kg BW) or an equivalent volume of sterile saline was administered as a single subcutaneous injection within two days after arrival. Cattle were observed daily for clinical signs of BRD and were evaluated for success on Day 14 post-treatment. Treatment success in the Baythin 100 group (497/573, 878%) was significantly higher (P = 0.0013) than success in the saline control group (455/571, 803%). In addition, there were more freatment success (n = 13) than failures (n = 3) in the group of animals positive for *M. bovis* on Day 0 that were treated with Baytrin 100. No product-related adverse reactions were reported.

(n = 3) in the group of animals positive for *M. bows* on Day 0 that were treated with Baytrii® 100. No product-related adverse reactions were reported. **Swins:** A total of 590 pigs were treated with Baytrii® 100 or saline in two separate natural infection SRD field trials. For the reatment of SRD, the success rate of enrofloxacin-treated pigs that were defined as "sick and febrile" (increased respiratory rate, labored or dyspneic breathing, depressed attitude and a rectal temperature ≥ 104°F) was statistically significantly greater than the success rate of saline-treated "sick and febrile" pigs. For the control of SRD, mean rectal temperature, mortality (one trial) and morbidity were statistically significantly lower for enrofloxacin-treated pigs in pens containing a percentage of "sick and febrile" pigs compared to saline-treated pigs.

The effectiveness of Baytrii® 100 administered as a single SC dose of 7.5 mg/kg BW for the treatment and control of SRD associated with *M. hyopneumoniae* was demonstrated using an induced infection model study and three single-site natural infection field studies. In the model study, 72 healthly pigs were challenged with a representative *M. hyopneumoniae* isolate and treated with Baytrii® 100 or saline. A statistically significant (P < 0.0001) decrease in the mean total lung lesion score was observed in the Baytrii® 100-treated group (4%) compared with the saline-treated group (27%) of the saline-treated group (27%) oscilated with Baytrii® 100 or saline. At 7 days post-treatment, the cure rate was statistically significantly higher at each site (P < 0.0001) in the Baytrii® 100 or saline streament of SRD, a not saline streament of SRD, and 95%) compared with the saline-treated group (27%) and 95% compared with the saline-treated group (27%), had of 100 or saline. At 7 days post-treatment, the cure rate was statistically significantly higher (P < 0.0002) in the Baytrii® 100 or saline. At 7 days post-treatment, the cure rate was statistically significantly higher (P < 0.0002)

The effectiveness of Baytril® 100 for the control of collabacillosis associated with *E. coli* was evaluated in a multi-site natural infection field study. At each site, when at least 5% of the pigs were defined as "clinically affected" (presence of diarrhea and either depression or gauntness), all pigs were administered Baytril® 100 as a single IM dose of 7.5 mg/kg BW or an equivalent dose volume of saline. At 7 days post-treatment, the success rate was statistically significantly higher (P = 0.0350) in the Baytril® 100-treated group (61.5%) compared with the saline-treated group (44.7%).

The effectiveness of Baytri® 100 administered as a single IM dose of 7.5 mg/kg BW for the treatment and control of SRD or as a single SC dose of 7.5 mg/kg BW for the control of collibacillosis was confirmed by demonstrating comparable serum enrofic concentrations following IM or SC injection into the neck of healthy male and female pigs.

**TOXICOLOGY:**The oral LD50 for laboratory rats was greater than 5000 mg/kg of body weight. Ninety-day feeding studies in dogs and rats revealed no observable adverse effects at treatment rates of 3 and 40 mg/kg respectively. Chronic studies in rats and mice revealed no observable adverse effects at treatment rates of 3 and 40 mg/kg respectively. Chronic studies in rats and mice revealed no observable adverse effects at 15.3 and 323 mg/kg respectively. There was no evidence of carcinogenic effect in laboratory animal models. A two-generation rat reproduction study revealed no effect with 10 mg/kg treatments. No teratogenic effects were observed in rabbits at doses of 25 mg/kg or in rats at 50 mg/kg.

ANIMAL SAFETY:
Cattle: Safety studies were conducted in feeder calves using single doses of 5, 15 and 25 mg/kg for 15 consecutive days and 50 mg/kg for 5 consecutive days. No clinical signs of toxicity were observed when a dose of 5 mg/kg was administered for 15 days. Clinical signs of depression, incoordination and muscle fasciculation were observed in calves when doses of 15 or 25 mg/kg were administered for 10 to 15 days. Clinical signs of depression, inappetance and incoordination were observed when a dose of 50 mg/kg was administered for 3 days. No drug-related abnormalities in clinical pathology parameters were identified. No articular cartilage lesions were observed after examination of stifle joints from animals administered 25 mg/kg for 15 days.

25 highly foll to days.

A safety study was conducted in 23-day-old calves using doses of 5, 15 and 25 mg/kg for 15 consecutive days. No clinical signs of toxicity or changes in clinical pathology parameters were observed. No articular cartilage lesions were observed in the stifle joints at any dose level at 2 days and 9 days following 15 days of drug administration.

An injection site study conducted in feeder calves demonstrated that the formulation may induce a transient reaction in the

An injection site study conducted in feeder caives demonstrated that the formulation may induce a transient reaction in the subcutaneous tissue and underlying muscle. No painful responses to administration were observed.

Swine: Subcutaneous Safety: A safety study was conducted in 32 pigs weighing approximately 57 kg (125 lb) using single doses of 5, 15 or 25 mg/kg daily for 16 consecutive days. Incidental lameness of short duration was observed in all groups, including the saline-treated controls. Musculoskeletal stiffness was observed following the 15 and 25 mg/kg treatments with clinical signs appearing during the second week of treatment. Clinical signs of lameness improved after treatment processes. ceased and most animals were clinically normal at necropsy.

ceased and most animals were clinically normal at necropsy.

A second study was conducted in two pigs weighing approximately 23 kg (50 lb), treated with 50 mg/kg for 5 consecutive days. There were no clinical signs of toxicity or pathological changes.

An injection site study conducted in pigs demonstrated that the formulation may induce a transient reaction in the subcutaneous tissue. No painful responses to administration were observed.

Intramuscular Safety: Asafetystudy was conducted in 48 weaned, 20-to 22-day-old pigs. Pigs were administered Baytril® 100. at 7.5, 22.5 and 37.5 mg/kg BW by IM injection into the neck once weekly for 3 consecutive weeks. All pigs remained clinically normal throughout the study. Transient decreases in feed and water consumption were observed after each treatment. Mild, transient, post-treatment injection site swellings were observed in pigs receiving the 37.5 mg/kg BW dose. Injection site inflammation was found on post-mortem examination in all enrofloxacin-treated groups.

STORAGE CONDITIONS: Protect from direct sunlight. Do not refrigerate or freeze. Store at 20-30°C (68-86°F), excursions permitted up to 40°C (104°F). Precipitation may occur due to cold temperature. To redissolve, warm and then shake the vial.

HOW SUPPLIED: Baytril® 100: 100 mg/ml 100 mg/mL 100 mg/mL

### REFERENCES:

Hooper, D. C., Wolfson, J. S., Quinolone Antimicrobial Agents, 2nd ed, 59 - 75, 1993.

For customer service or to obtain product information, including a Safety Data Sheet, call 1-800-633-3796.

For medical emergencies or to report adverse reactions, call 1-800-422-9874.

Bayer, the Bayer Cross and Baytril are registered trademarks of Bayer. NADA 141-068, Approved by FDA Bayer HealthCare LLC, Animal Health Division Shawnee Mission, Kansas 66201 U.S.A. Made in Germany



©2015 Bayer HealthCare LL

V-04/2016